


Daily Derivative Report

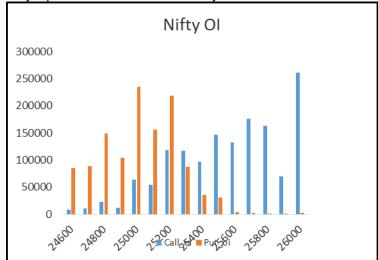
02ND Sep 2024

Nifty Futures View							
Nifty Futures	25376.9						
Nifty Futures OI	15028800						
Change in OI	8,69,475						
Premium / Discount	141.00						
Inference	Long_Buildup						

Volatility							
India VIX Index	13.39						
Nifty ATM Call IV	14.12						
Nifty ATM Put IV	13.48						
PCR NIFTY	1.29						
PCR BANKNIFTY	0.88						

BankNifty Futures View						
BankNifty Futures	51663.1					
BankNifty Futures OI	2525640					
Change in OI	-32,625					
Premium / Discount	312.10					
Inference	Short_Covering					





HIGHLIGHTS:

Nifty Futures closed at 25377 yesterday on a positive note, with a price gain of 0.44% and 6.14% increase in the open interest, indicating a Long Build Up.

It closed at a premium of 141 points compared to its previous day's premium of 113 points.

Bank Nifty closed at 51663 yesterday on a positive note with price gain of 0.33% & 1.28% decrease in open interest indicating Short Covering. It closed at a premium of 312 points compared to its previous day's premium of 338 points.

In Yesterday's Trading Session FII's

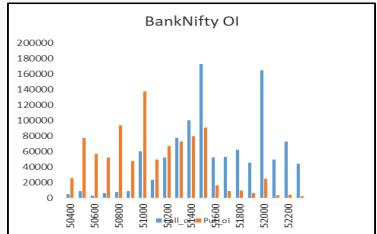
Bought Index Futures to the tune of 2275 Cr,
Bought Index Option worth 14635 Cr,
Bought Stock Futures to the tune of 4370 Cr,
Sold Stock Options to the tune of 78 Cr,

Net Bought in the derivative segment to the tune of 21200.74 Cr. In Cash Segment

FII Bought 5138.14 Cr & DII Sold 3198.07 Cr.

The India VIX index is at 14.12 vs 13.39, ATM CE IV 14.12 & PE IV 13.48

Bank Nifty Options OI Distribution-Weekly



Index options PCR is at 1.29 v/s 1.26 to its previous day closing.

Nifty Put options OI distribution shows that 25000 has the highest OI concentration followed by 25200 and 24800 which may act as support for current expiry.

Nifty Call options OI shows that 26000 has the highest OI followed by 25700 which may act as resistance for current expiry.

BankNifty Put options OI distribution shows that 51000 has the highest OI concentration followed 50800 which may act as support for the current expiry.

BankNifty Call strike 51500 followed by 52000 witnessed significant OI concentration and may act as resistance for the current expiry.

SECURITIES IN BAN PERIOD:

Stock Futures - Long Build

Symbol	Open Interest	% Chg	Future Price	% Chg
BALRAMCHIN	12897600	107.22 %	602.95	3.38%
HINDCOPPER	36519650	23.34%	333.9	0.62%
SYNGENE	5683000	12.91%	874	1.94%
GRANULES	7268000	11.17%	721.65	1.71%

Stock Futures - Short Build Up

Symbol	Open Interest	% Chg	Future Price	% Chg
DIXON	2136200	20.27%	13219.85	-0.50%
INDHOTEL	19773000	12.09%	652	-0.13%
BSOFT	10609000	10.45%	675.25	-1.26%
DABUR	14950000	9.63%	641.55	-0.85%



Nifty 50 Open Interest (OI) Dashboard - Support / Resistance

HIGHE	ST OPEN INTER	REST IN NIF	TY 50 – STO	CKS CE & PE	.
NIFTY 50	CE STRIKE	CE OI	CMP	PE Strike	PE OI
ADANIENT	3200	1578900	3043.1	2800	1529100
ADANIPORTS	1500	1662400	1490.55	1200	828800
APOLLOHOSP	7000	152250	6970.9	6800	65500
ASIANPAINT	3200	555400	3147.65	3100	246800
AXISBANK	1200	2578125	1183.6	1200	1306875
BAJAJ-AUTO	11000	123975	10963.15	10000	164475
BAJAJFINSV	1800	1078000	1791.7	1700	514500
BAJFINANCE	7500	461375	7246.25	7000	318625
BHARTIARTL	1600	1991675	1594.45	1500	1130975
BPCL	360	4474800	359.6	350	2147400
BRITANNIA	5900	90600	5891.8	5300	50000
CIPLA	1700	489450	1666.05	1500	397150
COALINDIA	540	4008900	527.2	500	2499000
DIVISLAB	5100	196000	5130.05	4500	112600
DRREDDY	7000	123375	7077.6	7000	73875
EICHERMOT	5000	254450	4991.9	4900	84525
GRASIM	2800	322000	2716.35	2500	138500
HCLTECH	1800	625450	1763.65	1700	316400
HDFCBANK	1700	5701850	1643.45	1600	3028300
HDFCLIFE	750	1901900	743.15	700	733700
HEROMOTOCO	5500	375000	5486.55	5400	158250
HINDALCO	720	1888600	706.2	650	1355200
HINDUNILVR	3000	910800	2796.95	2600	402900
ICICIBANK	1240	1751400	1236.55	1200	1448300
INDUSINDBK	1500	1011000	1432.3	1400	833500

HIGHE	ST OPEN INTE	REST IN NIF	TY 50 - STO	CKS CE & P	<u>E</u>
NIFTY 50	CE STRIKE	CE OI	CMP	PE Strike	PE OI
INFY	2000	1472400	1957	1800	1221600
ITC	510	6814400	505.25	500	4265600
JSWSTEEL	950	579150	947.55	900	438075
KOTAKBANK	1900	1888000	1792.35	1800	869600
LT	3800	943200	3728.2	3500	327900
LTIM	6500	170850	6197	6000	112350
M&M	3000	816900	2824.35	2700	627900
MARUTI	13000	345000	12483.85	12000	170050
NESTLEIND	2600	371800	2517.45	2500	147800
NTPC	420	4828500	418.8	400	1635000
ONGC	350	6192725	332.8	300	3137750
POWERGRID	340	3571200	339.75	340	2952000
RELIANCE	3100	5955250	3038.9	3000	3265500
SBILIFE	1900	489000	1862.65	1700	168000
SBIN	820	6974250	821.05	800	3861750
SUNPHARMA	1840	654500	1833.5	1800	443450
TATACONSUM	1250	958968	1208.4	1200	825360
TATAMOTORS	1100	3449050	1105.85	1000	2818750
TATASTEEL	160	26125000	153.81	155	13937000
TCS	5000	1523900	4579.4	4500	438025
TECHM	1700	468600	1646.35	1600	646200
TITAN	3600	633850	3585.65	3400	195650
ULTRACEMCO	12000	101200	11379.45	11000	69600
UPL	600	1838200	602.3	600	941200
WIPRO	550	4027500	542.05	520	1936500

Participant wise Change in Open Interest for Today.

PARTICIPANT WISE OPEN INTEREST									
FII	TODAY	PREV DAY	NET	Net 1 Day Ago	DII	TODAY	PREV DAY	NET	Net 1 Day Ago
INDEX FUT	33281	75978	235909	202628	INDEX FUT	5377	2288	-51156	-56533
INDEX CALL	184976	-41956	554570	369594	INDEX CALL	0	0	2078	2078
INDEX PUT	53910	-164953	771711	717801	INDEX PUT	20159	-115300	369591	349432
STK FUT	53881	-78280	683887	630006	STK FUT	-36054	2539	-3031940	-2995886
CLIENTS	TODAY	PREV DAY	NET	Net 1 Day Ago	PRO	TODAY	PREV DAY	NET	Net 1 Day Ago
INDEX FUT	-23290	-73321	-158364	-135074	INDEX FUT	-15368	-4945	-26389	-11021
INDEX CALL	-150726	-57452	-1117751	-967025	INDEX CALL	-34250	99408	561103	595353
INDEX PUT	98035	173806	-910122	-1008157	INDEX PUT	-172104	106447	-231180	-59076
STK FUT	6739	-36846	1957748	1951009	STK FUT	-24566	112587	390305	414871





Disclaimer & Disclosures:

Axis Securities Limited is a subsidiary company of Axis Bank Ltd. Axis Bank Ltd. is a listed public company and one of India's largest private sector bank and has its various subsidiaries engaged in businesses of Asset management, NBFC, Merchant Banking, Trusteeship, Venture Capital, Stock Broking, the details in respect of which are available on www.axisbank.com.

Axis Securities Limited, is registered as a

- Stock Broker, Depository Participant, Portfolio Manager, Investment Adviser and Research Analyst with Securities and Exchange Board of India
- Corporate Agent with Insurance Regulatory and Development Authority of India
- · Point of Presence with Pension Fund Regulatory and Development Authority
- Distributor for Mutual Funds with AMFI

Registration Details:

SEBI Single Reg. No.- NSE, BSE,MSEI, MCX & NCDEX – INZ000161633 | SEBI Depository Participant Reg. No. IN-DP-403-2019 | Portfolio Manager Reg. No. INP000000654 | Investment Advisor Reg No. INA000000615 | SEBI-Research Analyst Reg. No. INH000000297 | IRDA Corporate Agent (Composite) Reg. No. CA0073 | PFRDA – POP Reg. No. POP387122023 | Mutual Fund Distributor ARN-64610.

Compliance Officer Details: Name - Mr. Jatin Sanghani, Tel No. - 022-68555574, Email id - compliance.officer@axisdirect.in.

Registered Office Address - Axis House, 8th Floor, Wadia International Centre, P.B. Marg, Worli, Mumbai-400025.

Corporate Office Address – Axis Securities Limited, Unit No.002 A, Ground Floor, Agastya Corporate Park- Piramal Realty, Near Phoenix Market City Mall, Kurla (W), Mumbai – 400070

Administrative office address: Aurum Q Parć, Q2 Building, Unit No. 1001, 10th Floor, Level – 6, Plot No. 4/1 TTC, Thane – Belapur Road, Ghansoli, Navi Mumbai, Pin Code – 400710.

In case of any grievances please call us at 022-40508080 or write to us helpdesk@axisdirect.in.

We hereby declare that our activities were neither suspended nor we have defaulted with any stock exchange authority with whom we are registered in last five years. However, SEBI, Exchanges, Clearing Corporations and Depositories etc. have conducted the routine inspection and based on their observations have issued advise/warning/show cause notices/deficiency letters/ or levied penalty or imposed charges for certain deviations observed in inspections or in normal course of business, as a Stock Broker / Depository Participant/Portfolio Manager. We have not been debarred from doing business by any Stock Exchange / SEBI or any other authorities; nor has our certificate of registration been cancelled by SEBI at any point of time.

Investments in securities market are subject to market risks. Read all the related documents carefully before investing.

By referring to any particular sector, Axis Securities does not provide any promise or assurance of favourable view for a particular industry or sector or business group in any manner.

Registration granted by SEBI, membership of BASL (in case of IAs) and certification from NISM in no way guarantee performance of the intermediary or provide any assurance of returns to investors. None of the research recommendations promise or guarantee any assured, minimum or risk-free return to the investors. Our research should not be considered as an advertisement or advice, professional or otherwise. This research report and its respective content by Axis Securities made available on this page or otherwise do not constitute an offer to sell or purchase or subscribe for any securities or solicitation of any investments or investment services for the residents of Canada and / or USA or any jurisdiction where such an offer or solicitation would be illegal.

Subject company(ies) may have been client during twelve months preceding the date of distribution of the research report. Derivatives are a sophisticated investment device. The investor is requested to take into consideration all the risk factors before actually trading in derivative contracts.

Past performance should not be taken as an indication or guarantee of future performance, and no representation or warranty, express or implied, is made regarding future performance. Information, opinions and estimates contained in this report reflect a judgment of its original date of publication by ASL and are subject to change without notice. The price, value of and income from any of the securities or financial instruments mentioned in this report can fall as well as rise. The value of securities and financial instruments is subject to exchange rate fluctuation that may have a positive or adverse effect on the price or income of such securities or financial instruments.

The information and opinions in this report have been prepared by Axis Securities and are subject to change without any notice. The report and information contained herein is strictly confidential and meant solely for the selected recipient and may not be altered in any way, transmitted to, copied or distributed, in part or in whole, to any other person or to the media or reproduced in any form, without prior written consent of Axis Securities. The report must not be used as a singular basis of any investment decision. The views herein are of a general nature and do not consider the risk appetite, investment objective or the particular circumstances of an individual investor. The investor is requested to take into consideration all the risk factors including their financial condition, suitability to risk return profile and the like and take professional advice before investing.

While we would endeavor to update the information herein on a reasonable basis, Axis Securities is under no obligation to update or keep the information current. Also, there may be regulatory, compliance or other reasons that may prevent Axis Securities from doing so. Non-rated securities indicate that rating on a particular security has been suspended temporarily and such suspension is in compliance with applicable regulations and/or Axis Securities policies, in circumstances where Axis Securities might be acting in an advisory capacity to this company, or in certain other circumstances.



02ND Sep 2024

This report is based on information obtained in good faith from public sources and sources believed to be reliable, but no independent verification has been made nor is its accuracy or completeness guaranteed. This report and information herein is solely for informational purpose and shall not be used or considered as an offer document or solicitation of offer to buy or sell or subscribe for securities or other financial instruments. Though disseminated to all the customers simultaneously, not all customers may receive this report at the same time. Axis Securities will not treat recipients as customers by virtue of their receiving this report. Nothing in this report constitutes investment, legal, accounting and tax advice or a representation that any investment or strategy is suitable or appropriate to your specific circumstances. The securities discussed and opinions expressed in this report may not be suitable for all investors, who must make their own investment decisions, based on their own investment objectives, financial positions and needs of specific recipient. This may not be taken in substitution for the exercise of independent judgment by any recipient. The recipient should independently evaluate the investment risks. The value and return on investment may vary because of changes in interest rates, foreign exchange rates or any other reason. Axis Securities accepts no liabilities whatsoever for any loss or damage of any kind arising out of the use of this report. Past performance is not necessarily a guide to future performance. Investors are advised to see Risk Disclosure Document to understand the risks associated before investing in the securities markets. Actual results may differ materially from those set forth in projections. Forward-looking statements are not predictions and may be subject to change without notice. Axis Securities or its associates might have managed or co-managed public offering of securities for the subject company or might have been mandated by the subject company for any other assignment in the past twelve months. Axis Securities or its associates might have received any compensation from the companies mentioned in the report during the period preceding twelve months from the date of this report for services in respect of managing or co-managing public offerings, corporate finance, investment banking or merchant banking, brokerage services or other advisory service in a merger or specific transaction. Axis Securities or its associates might have received any compensation for products or services other than investment banking or merchant banking or brokerage services from the companies mentioned in the report in the past twelve months. Axis Securities encourages independence in research report preparation and strives to minimize conflict in preparation of research report. Axis Securities or its associates or its analysts did not receive any compensation or other benefits from the companies mentioned in the report or third party in connection with preparation of the research report. Accordingly, neither Axis Securities nor Research Analysts and / or their relatives have any material conflict of interest at the time of publication of this report. Please note that Axis Securities has a proprietary trading desk. This desk maintains an arm's length distance with the Research team and all its activities are segregated from Research activities. The proprietary desk operates independently, potentially leading to investment decisions that may deviate from research views.

Compensation of our Research Analysts is not based on any specific merchant banking, investment banking or brokerage service transactions.

Research Analyst may have served as an officer, director or employee of subject company(ies). Axis Securities or Research Analysts or their relatives do not own 1% or more of the equity securities of the Company mentioned in the report as of the last day of the month preceding the publication of the research report. Since associates of Axis Securities and Axis Securities as an entity are engaged in various financial service businesses, they might have financial interests or actual/beneficial ownership of one percent or more or other material conflict of interest in various companies including the subject company/companies mentioned in this report. Axis Securities may have issued other reports that are inconsistent with and reach different conclusion from the information presented in this report. Certain transactions including those involving futures, options and other derivatives as well as non-investment grade securities - involve substantial risk and are not suitable for all investors. Reports based on technical analysis centres on studying charts of a stock's price movement and trading volume, as opposed to focusing on a company's fundamentals and as such, may not match with a report on a company's fundamentals.

We and our affiliates/associates, officers, directors, and employees, Research Analyst(including relatives) worldwide may: (a) from time to time, have long or short positions in, and buy or sell the securities thereof, of company (ies) mentioned herein or (b) be engaged in any other transaction involving such securities and earn brokerage or other compensation or act as a market maker in the financial instruments of the subject company/company (ies) discussed herein or act as advisor or lender / borrower to such company (ies) or have other potential/material conflict of interest with respect to any recommendation and related information and opinions at the time of publication of Research Report or at the time of public appearance. Axis Securities may have proprietary long/short position in the above mentioned scrip(s) and therefore may be considered as interested. This should not be construed as invitation or solicitation to do business with Axis Securities. Axis Securities is also a Portfolio Manager. Portfolio Management Team (PMS) takes its investment decisions independent of the PCG research and accordingly PMS may have positions contrary to the PCG research recommendation.

List of Research Analyst

Sr. No	Name	Designation	E-mail
1	Rajesh Palviya	SVP Research (Head Technical & Derivatives)	rajesh.palviya@axissecurities.in
2	Hemang Gor	Derivative Analyst	hemang.gor@axissecurities.in
3	Rahil Vora	Derivative Analyst	rahil.vora@axissecurities.in



